Progressa[™] Bed System

Advancing mobility. Accelerating recovery.





The challenges

Intensive Care Unit (ICU) facilities worldwide face very similar challenges and have the same fundamental needs: improved quality of care and cost control; reduced length of stay and fewer re-admissions; and eliminating preventable falls or complications such as hospital-acquired infections, muscle atrophy or pressure ulcers.

The solution

The concept that safe and early mobility helps patients recover faster is supported by published clinical evidence. Hill-Rom is uniquely positioned to provide a total, integrated portfolio of solutions and clinical support that encourages early mobility and facilitates safe, efficient care.



Our foundation

The Mobility is Life $^{\text{M}}$ concept forms the foundation from which Hill-Rom develops and manufactures solutions with the mission of enhancing outcomes for patients and caregivers by pioneering new ways to speed recovery.



The consequences of immobility

Neurological

Delirium occurs in up to 80% of ICU patients with up to \$60,000 incremental annual cost of care²⁵



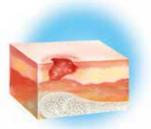
Respiratory

VAP* can add 10-12 days to ICU length of stay and cost from \$12,000-25,000 per patient9



Skin

Average cost of care for stage III or IV pressure ulcer in acute care is \$43,000 and an additional 4-day length of stay¹³



Cardiovascular

Orthostatic intolerance, cardiac deconditioning and 15% loss of plasma volume¹⁹



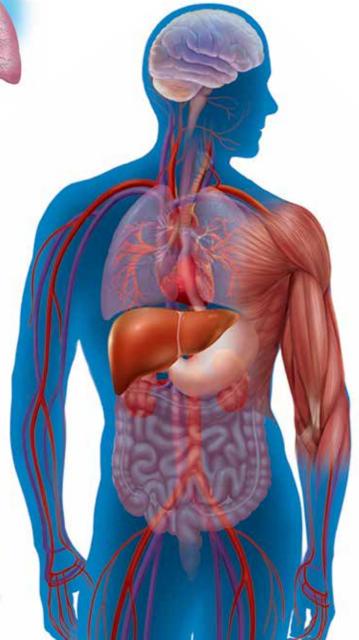
Metabolic

Insulin resistance and negative nitrogen balance





* VAP=Ventilator-Acquired Pneumonia

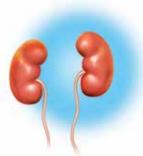




Musculoskeletal

Musculoskeletal: Strength loss of 50% in first 3-5 weeks with only 6% recovery per week with exercise^{3, 26, 27} *Immobility increases the risk* of developing life-threatening complications and psychological problems, and has a significant negative impact on patient outcomes.

The clinical issues surrounding lack of mobility are magnified within the high acuity patient-care environments, such as the ICU.



Renal

Urinary retention, stasis and/or calculi



Gastrointestinal

Constipation and fecal impaction

Consequences of immobility include increased length of stay and cost of

treatment, and for the caregivers there is a greater risk of work-related injuries.11

Why early mobility?

Immobility can lead to:

- · More time on the ventilator
- Increased length of stay in the ICU
- · Increased length of stay in hospital
- · Higher mortality rates

Evidence shows that the implementation of an early mobility program in the ICU such as the Progressive Mobility $^{\!\scriptscriptstyle{\mathsf{TM}}}$ Program from Hill-Rom can result in decreased length of stay, reduction in costs and improvement in the health and well-being of the patient.1-6



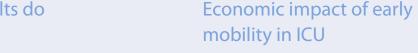
Hematologic Anemia

The economic impact of a Progressive Mobility Program and technology is significant

Muscle atrophy is measurable within three to five days of bed rest in both healthy and critically ill adults. In fact, up to 50% of patients experience functional decline between hospital admission and discharge.³

Respiratory complications attributable to immobility are the major reason for ICU re-admissions, which often result in twice the average hospital length of stay and an increase in mortality rate of up to 10%. In addition, the cost and prevalence of facility-acquired pressure ulcers is high. The hospital-acquired pressure ulcer rate in the ICU sector is about 4.5%, and the average cost of a stage III-IV pressure ulcer is more than \$43,000. In IV pressure ulcer is more than \$43,000.

Implementing a Progressive Mobility Program with technological advancements helps achieve enhanced clinical and financial outcomes.



ICU length of stay cost savings were \$11,507 (based on an average cost of \$3,968 per day).

- Savings attributable to reduced ICU length of stay were approximately \$13,000
- Savings in ventilator days were approximately \$11,000 for patients who were mobilized earlier

What beneficial results do they provide?

The "Dr. Winkelman study" evaluated the impact on patient outcomes in the ICU, by utilizing a Progressive Mobility Program including technologically advanced therapeutic beds and patient lifting solutions.

- ICU average length of stay was reduced by 5 days
- Average number of ventilator days decreased by 3 days
- · First patient activity occurred 3.5 days earlier

Cost savings due to the implementation of an early mobility program in ICU¹

Cost savings per day reduced ICU LOS* in a unit with an average of 500 patients annually		Cost savings per reduced ventilator day in an ICU with an average of 200 ventilated patients annually	
ICU reduced LOS	1 day	Reduced ventilator days	1 day
ICU cost/day	\$3,184	Ventilator cost/day	\$3,968
ICU savings/patient	\$3,184	Vent savings/patient	\$3,968
Annual number of ICU patients	500	Annual number of ventilator patients	200
Annual ICU LOS savings	\$1,592,000	Annual ventilator savings	\$793,600



Use of a Progressive Upright Mobility Protocol Plus (PUMP) and technology in a neurointensive care unit⁵

PUMP:

- A mobility bundle toolkit was developed, including the PUMP algorithm: an 11-step algorithm progressing from 45° head of bed
 -> partial chair -> full-bed chair -> standing in place -> pivot and into chair -> transfers -> ambulation with increasing distances and levels of independence
- · Additional mobility aids were purchased
- Interdisciplinary education was initiated

Results using a mobility program⁵:

Mobility was increased among the neurointensive care patients by 300%

Neurointensive care unit length of stay was reduced by 13%

Hospital length of stay significantly decreased from 12 to 8.6 days

Hospital-acquired infections were reduced by 60%

VAP significantly decreased from a rate of 2.14 per 1,000 days to zero

Is your early mobility program as efficient as it could be?

Patients who are confined to hospital beds without regular physical activity are at risk of developing serious physical and psychological problems such as ICU-acquired weakness, ventilator-acquired pneumonia (VAP), pressure ulcers, deterioration of muscle mass and delirium.^{3,7-10}

Pathological ICU-acquired weakness

Critical polyneuropathy or myopathy is a neurological disorder that afflicts patients with severe, acute illness requiring an ICU stay longer than 24 hours and involves the nerves and muscles.

- Delays weaning and severely compromises rehabilitation of the patient
- Significantly increases ICU and hospital length of stay and higher mortality rates⁷

Risk factors include:

- Sepsis
- Inflammatory responses
- · Multiple organ failure
- Elevated blood glucose levels
- Use of steroids or neuromuscular blockers, which contribute to the pathological ICU-acquired weakness

Ventilator-acquired pneumonia (VAP)

Ventilator-acquired pneumonia is one of the major complications that can occur in the pulmonary system as a result of immobility.

- On average, the VAP rate is around 15.8 per thousand ventilator-days, adding an additional 12 days to hospital length of stay
- The mortality rate is increased by about 15%⁹
- Increased cost of care is approximately \$40,000 \$ 90,000 per patient²⁸

*LOS= length of stay

Your critical care environment is becoming more demanding and complex each year.

The pressure to do more with less is one of the major challenges for caregivers today. As resources are often limited, caregivers need the right tools to increase their efficiency and enable them to do more per shift. Heavier workloads require caregivers to spend more and more time on non-patient care tasks.

Managing patient migration is a physically demanding, time-intensive task that puts caregivers at high risk of acquiring musculoskeletal injuries.^{21,22} For the caregiver, lifting patients accounts for up to half of all work-related injuries¹¹. Caregivers need to find a fine balance between delivering efficiency and compliance with safety protocols within the critical care environment.

Improving the mobilization process has a positive impact on patient recovery


- A significant ergonomic improvement for caregivers, reduction in time needed by 84.7%¹⁵
- Frequency of mobilization increased by 48.5%¹⁵
- Number of caregivers required per verticalization reduced by 45% vs. standard mobilization procedures
- Time-span between extubation and full mobilization out of bed reduced by 38%¹⁶

Clinical care for seriously ill patients is complex and physically and legally challenging

Caregivers face a number of growing challenges:

- The patient population is getting older, more immobile and fragile
- There is an increasing amount of equipment in a limited working area
- The responsibility to minimize risk of patients acquiring hospital-acquired complications
- The need for high accuracy in documenting the treatment and care provided





Progressive Mobility Program

Immobility increases the risk of life-threatening complications, impacting patient outcomes, length of stay and cost of treatment.

The Progressive Mobility Program, only available from Hill-Rom, is founded on evidence-based methodologies that support early patient mobility - without compromising patient or caregiver safety.

- Promotes patient and caregiver safety through integrated functionality and lift system^{23,24}
- · Helps caregivers maintain optimal therapeutic positioning, deliver evidence-based therapies and restore mobility
- · Assists in minimizing the risk of cardiovascular, respiratory, metabolic and muscular disorders, as well as delirium

Hill-Rom Progressive Mobility Program



Breathe

Ensures that patients can breathe effectively and will not develop complications related to immobility during this critical phase

HOB > 30°/HOB Alarm

Maintains optimal HOB*** angle in compliance with VAP prevention protocols

Continuous Lateral Rotation Therapy (CLRT)

Helps to loosen pulmonary secretions and increases blood flow to avoid pulmonary complications²

Percussion & Vibration (P&V) Therapies

Improves respiratory efficiency



Tilt

Getting the patient physiologically ready for the sitting and standing position with just a few pushes of a button

HOB > 45°/HOB Alarm

Maintains optimal HOB angle in compliance with VAP prevention protocols

18° Reverse Trendelenberg-Tilt Table

Provides orthostatic conditioning



Sit

This position facilitates better breathing and helps patients physiologically adapt to the upright position

Partial Chair

Facilitates gas exchange

Chair Egress

Allows for lung expansion

StayInPlace™

Prevents patient migration, minimizing the need for patient repositioning

Advancing mobility can help critically ill patients experience accelerated recovery.³



Stand

Allows patients to attempt standing while providing additional support if required

Chair Egress

Builds patient strength

Sit-to-Stand Lifts

Provides partial weight bearing



Move

Patients at this level are weak but able to cooperate and have out-of-bed orders from the physician

Chair Egress Sit-to-Stand Lifts

Achieves out-of-bed orders

Liko® Stand-up and lifting solutions

Facilitates ambulating patients for progressively longer distances

The benefits of a Progressive Mobility Program

In summary, implementing a Progressive Mobility
Program with technological advancements helps achieve better clinical and financial outcomes.
Studies show: patients are off the ventilator faster; reduced occurrence of VAP; less potential for skin injury; and a reduction in delirium.

Outcomes in ICU Survivors, Mean (95% CI)	Without early mobility**	With early mobility**	Improvement (Days out of bed)
Days to patient first out of bed*	11.3	5.0	6.3
ICU LOS days*	6.9	5.5	1.4
Hospital LOS days*	14.5	11.2	3.3

- * Adjusted for BMI (Body Mass Index), Acute Physiology and Chronic Health Evaluation II, and vasopressors
- ** Only patients who survived to hospital discharge were included in the outcome analyse. LOS = length of stay.
- *** HOB= head of bed

Progressa Bed System

The pressure to do more with less is a major challenge in healthcare today.

The Progressa Bed System, developed in collaboration with nurses, physicians and therapists, responds to the evolving needs of caregivers, patients and healthcare facilities and supports the implementation of the Progressive Mobility Program from Hill-Rom.

With the help of the Progressa Bed System's integrated functionality and lift system, caregivers can maintain optimal therapeutic positioning, deliver evidence-based therapies and help restore mobility to minimize the risk of cardiovascular, respiratory, metabolic and muscular disorders, as well as delirium.

More than just a bed, the Progressa Bed System is a therapeutic device that acts as a seamless extension of the health care team.

In addition, the flexibility of the Progressa Bed System platform allows you to configure the bed to meet your current needs and upgrade as those needs change.



Right: Mark Verhagen, Critical care nurse Left: Pieter Vaes, Critical care nurse St. Elisabeth Hospital – Tilburg, The Netherlands

Progressa makes it possible to implement early mobilization more effectively to avoid hospital-acquired complications which are a burden for the patient, their relatives and the caregivers.

Efficiency



Caregiver Pendant
Accessible remote control
wherever you are around the bed

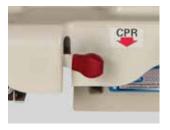


IntelliDrive® Transport
System**
A single caregiver can easily and
safely transport the bed with
precise stop and turn controls



Interface (GCI)®
For enhanced caregiver ergonomics, hinged GCI can be pre-programmed or customized to adjust therapies

Graphical Caregiver



HandsFree® CPR Control
Foot-operated control lowers the head and knee sections, and raises the foot section in one step



Side Exit Assist
Assists the patient to sit as part of the Progressive Mobility Program



Ergonomic
Caregiver Controls
Angle the integrated control interface for easy viewing without bending



Safety



Head of bed alarm Sends alert when HOB angle drops below 30° or 45°



Obstacle Detect® System
Stops bed from lowering and raises it if object is detected between the upper and base frame



3-Mode Bed Exit Alarm For patient safety, 3 alarm levels depending on patient's condition

Connectivity



NaviCare® Nurse Call***
Allows caregivers to communicate quickly with staff and patients



Status Board***

Provides automated, real-time visibility of staff activity, bed status and patient protocols on display screens

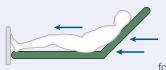


Data Integration***
Sends bed status and patient data from bed to the EMR

^{**} Option / *** Not yet available for EU countries



StayInPlace technology is available only with the Progressa Bed System



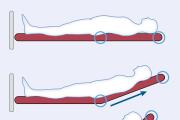
Without StayInPlace technology, the head of bed angle can put pressure on the patient's lower back, which can cause migration toward the foot end of the bed.

StayInPlace technology allows the Progressa Bed System frame and surface to lengthen and grow as the head of the bed is raised.

A key innovation, StayInPlace is a ground-breaking technology that prevents patient migration, minimizing the need for patient repositioning. By dynamically responding to the patient's head of bed angle, StayInPlace technology is designed to help reduce caregiver lift burden to avoid back injuries, as well as avoiding unnecessary pain to the patient caused by repositioning, and provides the added benefit of lowering the risk of pressure ulcers.

StayInPlace

- Designed to prevent patient migration, minimizing the need for patient repositioning
- Responds dynamically to the patient's head of bed angle
- Designed to reduce caregiver lift burden and lower the risk of pressure ulcers
- Minimizing the need for patient repositioning can save nursing hours



StayInPlace technology is not activated while the patient is in a prone position.

As the head of the bed is elevated, StayInPlace technology increases the surface area under the patient's upper body.

StayInPlace technology extends the head section of the frame and surface in unison to accommodate the natural elongation of the body as the patient sits up.



"The StayInPlace feature is without a doubt one of the key benefits. As the bed moves out, the patient doesn't slide down and is safe and comfortable, without any pressure on their back."

Total flexibility to meet the needs in any ICU setting

The Progressa Bed System is the only ICU bed platform on the market that meets the needs of Critical Care patients in different ICU disciplines through upgradability and configurability.

The Progressa Bed System can be configured and upgraded to meet a wide range of requirements within a hospital, while providing a consistently superior user experience. You can decrease total-cost-of-ownership by using ONE supplier to reduce maintenance, spare parts and training costs.

The Progressa Bed System can be configured to meet your facility's needs today, while providing the flexibility to meet changing needs in the future.

- · Upgrade or reconfigure to meet changing needs and budget
- ONE supplier reduces maintenance and training costs to help manage total-cost-of-ownership

Unique features and functionality for safe ICU patient mobilization

Early mobility is a proven strategy that enhances patient outcomes and reduces ICU length of stay. The Progressa Bed system provides unique features and functionality to help caregivers effectively progress ICU patients from the flat/supine position through to exiting the bed safely, easily and more frequently at every level of tolerance.^{15–16}

Clinical efficiency provided by the Progressa Bed System:

- Eases the individual steps of Progressive Mobility at every level of patient acuity and tolerance
- · Significantly contributes to shortening ICU length of stay
- Enables Progressive Mobility while reducing the risk of adverse events such as line displacement
- · Shortens time to first out of bed

Full control and support of the Progressive Mobility Program

Designed in collaboration with caregivers, the Progressa Bed System supports protocol compliance with the Progressive Mobility Program and helps caregivers comply with safety protocols. It maximizes caregiver control to enhance safety, extend connectivity and improve efficiency.

Connectivity features allow caregivers to do most of the documentation without leaving the bedside.

- On-time and bed-side documentation
- · Reduces errors associated with documentation

The Progressa Bed System offers a choice of surface options

For more details please refer to the Technical Specifications brochure.



Progressa Prevention Surface (Non-powered Air)



Progressa Therapy Surface (Powered Air)



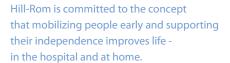
Progressa Pulmonary Surface (Powered Air)

Autorizované zastoupení pro ČR:

DARTIN, spol. s r.o. Suchdolská 688, 25262 Horoměřice Tel./fax: 241 470 361, 261 216 076 www.dartin.cz e-mail: info@dartin.cz

DARTIN Slovensko, spol. s r.o. L'. Podjavorinskej 25, 08005 Prešov Tel./fax: 051/7734403, 7723634 www.darfin.sk e-mail: info@dartin.sk

mobilityislife.com ~



To order or learn more about this product. Please contact your local Hill-Rom representative or visit this webpage:

www.hill-rom.com

- 1. Dasta JF, et al. Daily cost of an intensive care unit day: the contribution of mechanical ventilation, Crit, Care Med. 2005; 33:1266-1271
- 2. Bailey P, et al. Early activity is feasible and safe in respiratory failure patients. Crit. Care Med. 2007; 35:139-145.
- Morris PE, et al. Early intensive care unit mobility therapy in the treatment of acute respiratory failure. Crit. Care Med. 2008; 36:2238-2243.
- 4. Schweickert WD, et al. Early physical and occupational therapy in mechanically ventilated, critically ill patients: a randomized controlled trial. Lancet. 2009; 373:1874-1882.
- Titsworth WL, et al. The effect of increased mobility on morbidity in the neurointensive care unit. J. Neurosurg. 2012; 116:1379-1388.
- Winkelman C. Bed rest in health and critical illness: a body systems approach. AACN Adv. Crit. Care. 2012; 20:254-266.
- Hermans G, et al. Clinical review: critical illness polyneuropathy and myopathy. Crit. Care. 2008;12:238. 8. Nigam Y, et al. Effects of bed rest 3: musculoskeletal and immune systems, skin and self-
- perception. Nurs. Times. 2009;105:18-22. Rosenthal VD, et al. International Nosocomial Infection Control Consortium (INICC)
- report, data summary of 36 countries, for 2004-2009. Am. J. Infect Control. 2012;40:396-407. 10. Vasilevskis EE, et al. Reducing iatrogenic risks: ICU-acquired delirium and weaknesscrossing the quality chasm. Chest. 2010;138:1224-1233.
- 11. Brophy et al. Reducing incidence of low-back injuries reduces cost. Jul/Aug 2001.
- Rosenberg AL, Watts C. Patients readmitted to ICUs*: a systematic review of risk factors and outcomes. Chest. 2000; 118:492-502.
- 13. VanGilder C, et al. Poster. WOCN. 2012 (abstr. 6007).
- 14. CMS. Fed Regist. 2008; 73:48433-49084. CMS Office of Public Affairs. Fact sheet: CMS proposes additions to list of hospital-acquired conditions for fiscal year 2009. Baltimore, MD: Centers for Medicare & Medicaid Services; 4/14/08. CMS quality measurement programs characteristics. CMS website. Accessed 2/26/13. http://www.cms.gov/medicare/quality-initiatives-patient-assessment-instruments/ qualitymeasures/downloads/cmsqualitymeasurementprogramscharacteristics. pdf
- 15. Comparison of Caregiver time necessary for Patient positioning using the TotalCare® Bed vs. a Standard Bed, Tampa General Hospital, Tampa, FL
- 16. Comparative study TotalCare Bed vs. Standard Bed: Analysis of physiological parameters in patients after coronary bypass procedures; Emory Hospital, Atlanta, Georgia
- 17. Fortney SM, et al. Handbook of Physiology. Cpt. 39 The Physiology of bed rest. 2011.
- 18. Graves N, et al. Infect Control Hosp. Epidemiol. 2005.
- 19. Knight J, et al. Nurs Times. 2009.
- 20. Scott RD. The Direct Medical Costs of HAIs. CDC. 2009.
- 21. U.S. Bureau of Labor Statistics: 2009 survey of occupational injuries and illnesses.
- 22. U.S. Bureau of Labor Statistics: Injuries, illnesses, and fatalities: frequently asked questions.
- 23. Nelson A, Baptiste A. Evidence-based practices for safe patient handling and movement. Online J Issues Nurs. 2006;4(1):55-69. doi:10.1385/BMM:4:1:55.
- 24. Dickerson D, Gruden M, Duck J, et al. Beyond Getting Started: A Resource Guide for Implementing a Safe Patient Handling Program in the Acute Care Setting. 2006.
- AACN practice alert: delirium assessment and management. http://www.aacn.org/WD/ practice/docs/practicealerts/delirium-practice-alert-2011.pdf. Accessed 2/25/13.
- 26. De Jonghe B, et al. Paresis acquired in the intensive care unit: a prospective multicenter study. JAMA. 2002;288:2859-2867.
- 27. De Jonghe B, et al. Respiratory weakness is associated with limb weakness and delayed weaning in critical illness. Crit Care Med. 2007;35:2007-2015.
- 28. Current Controversies in VAP :Pickett K: ICU Management, 2008. Clinical and Economic Consequences of VAP: A Systematic review: Safdar N et al CCM 2005.

This document is destined solely for used by healthcare professionals. Medical devices showed in this brochure are intended for use with adult patients in departments of healthcare establishments.

Medical devices are regulated healthcare products, bearing according to EC directive 93/42/EEC, the CE mark (Class Im device with Progressa™ Prevention Surface / Class Ila device with Progressa™ Therapy Surface or Progressa™ Prevention Surface. Hill-Rom recommends you carefully read the detailed instructions for safe and proper use included in the documents accompanying the medical devices. The personnel of the healthcare establishments are responsible for the proper use and maintenance of this medical devices.

Manufacturer: Hill-Rom Holdings, Inc. - 1069 State Route 46 East - Batesville, IN 47006 - USA European representative: Hill-Rom SAS - B.P. 14-Z.I du Talhouët - 56330 Pluvigner - France

Hill-Rom reserves the right to make changes without notice in design, specifications and models. The only warranty Hill-Rom makes is the express written warranty extended on the sale or rental of

©2013 Hill-Rom Services, Inc. ALL RIGHTS RESERVED. Doc. No: 5EN126301-03, 29-01-14

Hill-Rom, Völker and Liko are product brands of the world-leading medical technology company Hill-Rom, in close to 80 countries and with more than 7,000 employees. Together we offer our customers a complete solution to patient care and mobility, focusing on improving the quality of care and the caregiver's productivity. Around the world, Hill-Rom product brands work towards one mission, enhancing outcomes for patients and their caregivers.





